Light D

→FLAMINIA.

design FLAMINIA DESIGN TEAM

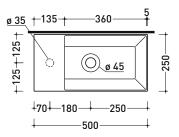
025SX AppLight 5025

Wall-hung basin 50x25 cm with LEFT tap ledge • without overflow • arranged for single-tap hole

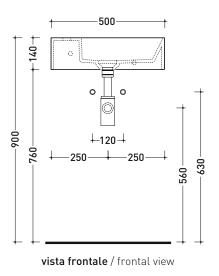
Complements:	Chromed towel holder (PMW60) Line taps basin: ONE - NOKÉ - SI - FOLD - X1 - STIL Line accessories: TWO - HOOP - FOLD
Technical accessories:	Chrome siphon (SIFL/CR) - Telescopic chrome siphon (SIFL066) Chrome waste with automatic integrated overflow (PLTPCR) Waste with automatic integrated overflow and ceramic cover (PLTPCE) Stop & Go drain (PLSG) CERAMIC Stop & Go drain (PLCE) Two piece set chrome tap filters (RF026) Fixing kit for wall (9002)

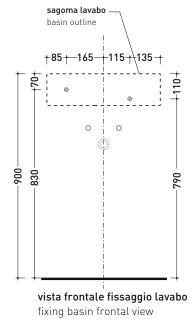
Package dim.	Weight	11 kg	Pz. Pallet n° 40

CE UNI EN 14688 - CL00 Dop-No14688

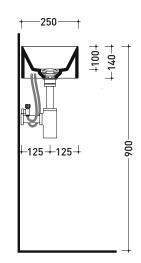


vista zenitale / zenital view





2023



sezione longitudinale / section

sizes in mm

Please consider a 2% tolerance on indicated measurements

http://www.ceramicaflaminia.it/en/collection/app/

©ceramicaflaminiaspa - All rights reserved. Unauthorized copying, publication, reproduction as well as partial reproduction are prohibited

