design FLAMINIA DESIGN TEAM

2023

AP5025DX AppLight 5025

Wall-hung basin 50x25 cm with RIGHT tap ledge

• without overflow • arranged for single-tap hole

Complements: Chromed towel holder (PMW60)

Line taps basin: ONE - NOKÉ - SI - FOLD - X1 Line accessories: TWO - HOOP - NOKÉ - FOLD

Technical accessories:

Chrome siphon (SIFL/CR) - Telescopic chrome siphon (SIFL066) Chrome waste with automatic integrated overflow (PLTPCR)

Waste with automatic integrated overflow

and ceramic cover (PLTPCE) Stop & Go drain (PLSG)

CERAMIC Stop & Go drain (PLCE)

Two piece set chrome tap filters (RF026)

Fixing kit for wall (9002)



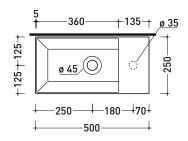
Package dim.

Weight **kg**

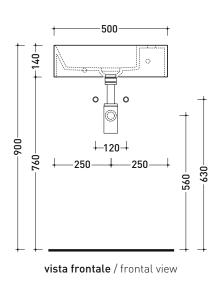
Pz. Pallet nº

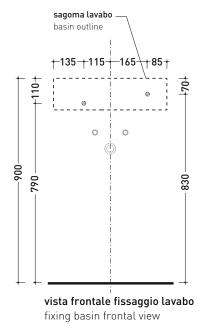
(€ UNI EN 14688 - CL00

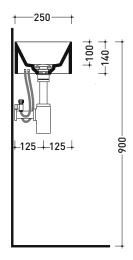
Dop-No14688



vista zenitale / zenital view







sezione longitudinale / section

sizes in mm

Please consider a 2% tolerance on indicated measurements

CERAMIC: glossy finish











http://www.ceramicaflaminia.it/en/collection/app/